

APPROVAL SHEET

RFBPF Series – 1608(0603)- RoHS Compliance

MULTILAYER CERAMIC BAND PASS FILTER

Halogens Free Product

5GHz ISM Working Frequency

P/N: RFBPF1608060K68Q1C

*Contents in this sheet are subject to change without prior notice.

FEATURES

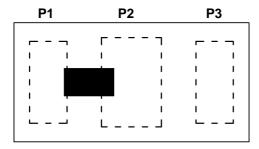
- 1. Miniature footprint: 1.6 X 0.8X 0.6 mm³.
- 2. Low Insertion loss
- 3. High attenuation on harmonic suppressed
- 4. LTCC process

APPLICATIONS

1. 4900 ~ 5950 MHz band RF applications.

CONSTRUCTION

Top view



PIN	Connection		
1	Input port		
2	GND		
3	Output port		

DIMENSIONS

Figure	Symbol	Dimension (mm)
	L	1.60 ± 0.10
, L	W	0.80 ± 0.10
A	Т	0.60 ± 0.10
Top view w	А	0.55 ± 0.10
Side view C D E T T Bottom view B A	В	0.60 ± 0.10
	С	0.25 ± 0.10
	D	0.23 ± 0.10
	E	0.40 ± 0.10
	F	0.12 ± 0.10
	G	0.125 ± 0.10



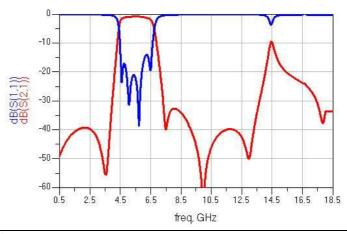
ELECTRICAL CHARACTERISTICS

Specification	
4900 - 5950 MHz	
2.0 max.	
50 Ω	
1.3 dB max.	
38.0 dB @ 30 - 2700 MHz	
16.0 dB @ 3453 - 3547 MHz	
33.0 dB @ 3667 - 3883 MHz	
9.0 dB @ 6900 - 7093 MHz	
32.0 dB @ 7333 - 7750 MHz	
40.0 dB @ 10600 - 11650 MHz	
18.0 dB @ 15540 - 17760 MHz	
perature Range -40~ +85°C	

Moisture sensitivity levels: MSL is LEVEL 1 (Refer to: IPC/JEDEC J-STD-020)

Power capacity: 500mW

Typical Electrical Chart



SOLDER LAND PATTERN

SOLDER LAND PATTERN LAND Solder resist No pattern Solder resist Unit: mm

Line width to be designed to match 50 $\,\Omega$ characteristic impedance, depending on PCB material and thickness.



RELIABILITY TEST

Test item	Test condition / Test method	Specification
Solderability	*Solder bath temperature : 235 ± 5°C	At least 95% of a surface of each terminal
JIS C 0050-4.6	*Immersion time : 2 ± 0.5 sec	electrode must be covered by fresh solder.
JESD22-B102D	Solder : Sn3Ag0.5Cu for lead-free	
Leaching	*Solder bath temperature: 260 ± 5°C	Loss of metallization on the edges of each
(Resistance to	*Leaching immersion time : 30 ± 0.5 sec	electrode shall not exceed 25%.
dissolution of	Solder : SN63A	200000000000000000000000000000000000000
metallization)		
IEC 60068-2-58		
Resistance to soldering heat	*Preheating temperature: 120~150°C,	No mechanical damage.
JIS C 0050-5.4	1 minute.	Electrical specification shall satisfy the
	*Solder temperature : 270±5°C	descriptions in electrical characteristics under
	*Immersion time: 10±1 sec	the operational temperature range within -40
	Solder : Sn3Ag0.5Cu for lead-free	~ 85℃.
	Measurement to be made after keeping at	Loss of metallization on the edges of each
	, -	electrode shall not exceed 25%.
	room temperature for 24±2 hrs	
Drop Test	*Height: 75 cm	No mechanical damage.
JIS C 0044	*Test Surface : Rigid surface of concrete or	Electrical specification shall satisfy the
Customer's specification.	steel.	descriptions in electrical characteristics under
	*Times: 6 surfaces for each units; 2 times	the operational temperature range within -40
	for each side.	~ 85℃.
Vibration	*Frequency: 10Hz~55Hz~10Hz(1min)	No mechanical damage.
JIS C 0040	*Total amplitude: 1.5mm	Electrical specification shall satisfy the
	*Test times : 6hrs.(Two hrs each in three	descriptions in electrical characteristics under
	mutually perpendicular directions)	the operational temperature range within -40
		~ 85℃.
Adhesive Strength		
of Termination	*Pressurizing force:	No remarkable damage or removal of the
JIS C 0051- 7.4.3	5N(≦0603) ; 10N(>0603)	termination.
Danding toot	*Test time: 10±1 sec	
Bending test JIS C 0051- 7.4.1	The middle part of substrate shall be	No mechanical damage.
JIS C 0051- 7.4.1	pressurized by means of the pressurizing rod	Electrical specification shall satisfy the
	at a rate of about 1 mm/s per second until the	descriptions in electrical characteristics under
	deflection becomes 1mm/s and then pressure	the operational temperature range within -40
	shall be maintained for 5±1 sec.	~ 85℃.
	Measurement to be made after keeping at	
	room temperature for 24±2 hours	

Approvar street		, , , , , , , , , , , , , , , , , , , ,
Temperature cycle JIS C 0025	 30±3 minutes at -40°C±3°C, 10~15 minutes at room temperature, 30±3 minutes at +85°C±3°C, 10~15 minutes at room temperature, Total 100 continuous cycles Measurement to be made after keeping at room temperature for 24±2 hrs 	No mechanical damage. Electrical specification shall satisfy the descriptions in electrical characteristics under the operational temperature range within -40 ~ 85℃.
High temperature JIS C 0021 Humidity (steady conditions) JIS C 0022	*Temperature: 85°C±2°C *Test duration: 1000+24/-0 hours Measurement to be made after keeping at room temperature for 24±2 hrs *Humidity: 90% to 95% R.H. *Temperature: 40±2°C *Time: 1000+24/-0 hrs.	No mechanical damage. Electrical specification shall satisfy the descriptions in electrical characteristics under the operational temperature range within -40 ~ 85°C. No mechanical damage. Electrical specification shall satisfy the descriptions in electrical characteristics under the operational temperature range within -40
Low temperature	Measurement to be made after keeping at room temperature for 24±2 hrs	~ 85℃.
JIS C 0020	*Temperature : -40°C±2°C *Test duration : 1000+24/-0 hours Measurement to be made after keeping at room temperature for 24±2 hrs	No mechanical damage. Electrical specification shall satisfy the descriptions in electrical characteristics under the operational temperature range within -40 ~ 85°C.



SOLDERING CONDITION

Typical examples of soldering processes that provide reliable joints without any damage are given in Fig 2,

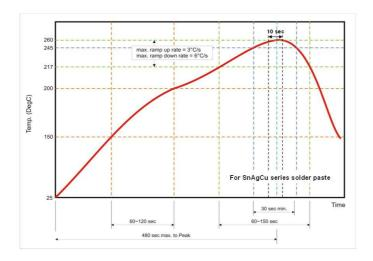


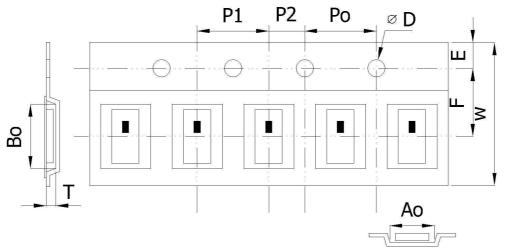
Fig 2. Infrared soldering profile

ORDERING CODE

RF	BPF	160806	0	K	68Q1C
Walsin	Product Code	Dimension code	Unit of	Application	Specification
RF	BPF:	Per 2 digits of Length, Width,	dimension	K:5GHzISM	Design code
device	Band Pass Filter	Thickness:	0 : 0.1 mm	Band	
		e.g. :	1 : 1.0 mm		
		160806 =			
		Length 16,			
		Width 08,			
		Thickness06			

Minimum Ordering Quantity: 4000 pcs per reel.

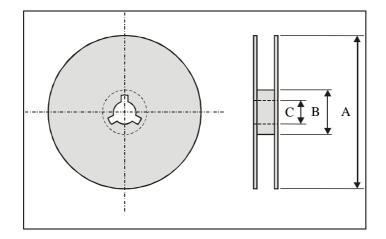
PACKAGING



Paper Tape specifications (unit :mm)

<u> </u>					
Index	Ao	Во	ΦD	T	W
Dimension (mm)	0.975± 0.05	1.76 ±0.05	1.55 + 0.05	0.75± 0.10	8.0 ± 0.10
Index	E	F	Po	P1	P2
Dimension (mm)	1.75 ± 0.10	3.50 ± 0.05	4.00 ± 0.10	4.00 ± 0.10	2.00 ± 0.05

Reel dimensions



Index	А	В	С
Dimension (mm)	Ф178.0	Ф60.0	Ф13.0

Taping Quantity:4000 pieces per 7" reel

CAUTION OF HANDLING

Limitation of Applications

Please contact us before using our products for the applications listed below which require especially high reliability for the prevention of defects, which might directly cause damage to the third party's life, body or property.

- (1) Aircraft equipment
- (2) Aerospace equipment
- (3) Undersea equipment
- (4) Medical equipment
- (5) Disaster prevention / crime prevention equipment
- (6) Traffic signal equipment
- (7) Transportation equipment (vehicles, trains, ships, etc.)
- (8) Applications of similar complexity and /or reliability requirements to the applications listed in the above.

Storage condition

- (1) Products should be used in 6 months from the day of WALSIN outgoing inspection, which can be confirmed.
- (2) Storage environment condition.
 - Products should be storage in the warehouse on the following conditions.

■ Temperature : -10 to +40°C

Humidity : 30 to 70% relative humidity

- Don't keep products in corrosive gases such as sulfur. Chlorine gas or acid or it may cause oxidization of electrode, resulting in poor solderability.
- Products should be storage on the palette for the prevention of the influence from humidity, dust and son on.
- Products should be storage in the warehouse without heat shock, vibration, direct sunlight and so on.
- Products should be storage under the airtight packaged condition.